

Huawei AirEngine 6776-56TP Access Point Datasheet

Product Overview

Huawei AirEngine 6776-56TP is a next-generation indoor access point (AP) in compliance with Wi-Fi 7 (802.11be). It can simultaneously provide services on 2.4 GHz (2x2 MIMO), 5 GHz (2x2 MIMO), and 5 GHz (4x4 MIMO) frequency bands, supporting a total of 8 spatial streams and achieving a device rate of up to 7.89 Gbps. The AP is empowered by brandnew Wi-Fi 7 technologies and is equipped with built-in smart antennas to enable always-on Wi-Fi signals for users, significantly enhancing users' wireless network experience. These strengths make the AirEngine 6776-56TP ideal for densely populated scenarios such as mobile offices, schools, and stadiums.



AirEngine 6776-56TP

- Provides services simultaneously on both the 2.4 GHz (2x2), 5 GHz (2x2), and 5 GHz (4x4) frequency bands, at a rate of up to 689 Mbps at 2.4 GHz, 7.2 Gbps at 5 GHz (1.44 Gbps + 5.76 Gbps), and 7.89 Gbps for the device.
- Has built-in smart antennas that automatically adjust the coverage direction and signal strength based on the intelligent switchover algorithm. Such capability enables the AP to flexibly adapt to the application environment changes, providing accurate and stable coverage as STAs move.
- USB port can be used for external IoT expansion (supporting protocols such as ZigBee, and RFID).
- Allows for Bluetooth serial interface-based O&M through built-in Bluetooth and CloudCampus APP.
- Supports Fit and cloud management working modes, and enables Huawei cloud management platform to manage and operate APs and services on the APs, reducing network O&M costs.

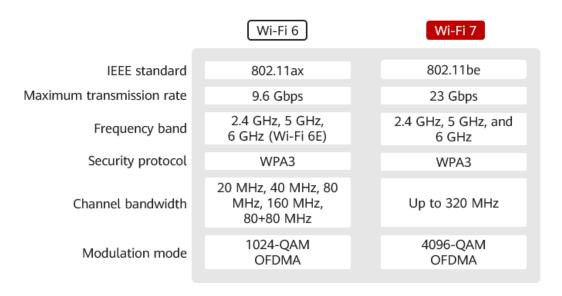
Feature Descriptions

Wi-Fi 7 (802.11be) standard

Wi-Fi 7 (802.11be) is the next-generation Wi-Fi standard to be launched, also known as IEEE 802.11be or extremely high throughput (EHT). Based on Wi-Fi 6, Wi-Fi 7 introduces technologies such as 320 MHz bandwidth, 4096-quadrature amplitude modulation (QAM), multi-resource unit (RU), multi-link operation (MLO), enhanced multi-user multiple-input multiple-output (MU-MIMO), and multi-AP coordination. Drawing on these cutting-edge technologies, Wi-Fi 7 delivers a higher data transmission rate and lower latency than Wi-Fi 6. The throughput of Wi-Fi 7 networks is expected to increase to more than 30 Gbps, , about three times that of Wi-Fi 6.

Wi-Fi 7 vs. Wi-Fi 6

Based on the Wi-Fi 6 standard, Wi-Fi 7 introduces a plurality of new technologies. The following compares Wi-Fi 6 and Wi-Fi 7.



□ NOTE

The maximum transmission rate of the picture is the maximum rate of a single radio. It is 5 GHz radio for Wi-Fi 6, while it is 6 GHz radio for Wi-Fi 7.

New Features in Wi-Fi 7

Wi-Fi 7 aims to increase the WLAN throughput to over 30 Gbps and provide low-latency access assurance. To achieve this goal, the standard defines modifications to both the physical layer (PHY) and MAC layer. Compared with Wi-Fi 6, Wi-Fi 7 brings the following technical innovations:

Multi-RU*

• In Wi-Fi 6, each user can send or receive frames only on the RUs allocated to them, which greatly limits the flexibility of spectrum resource scheduling. To resolve this problem and further improve spectrum efficiency, Wi-Fi 7 defines a mechanism for allocating multiple RUs to a single user. To balance the implementation complexity and spectrum utilization, the standard specifications impose certain restrictions on RU combination. That is, small RUs (containing fewer than 242 tones) can be combined only with small RUs, and large RUs (containing greater than or equal to 242 tones) can be combined only with large RUs. Small RUs and large RUs cannot be combined together.

Higher-Order 4096-QAM

• The highest order modulation supported by Wi-Fi 6 is 1024-QAM, which allows each modulation symbol to carry up to 10 bits. To further improve the rate, Wi-Fi 7 introduces 4096-QAM so that each modulation symbol can carry 12 bits. With the same coding scheme, 4096-QAM in Wi-Fi 7 can achieve a 20% rate increase compared with 1024-QAM in Wi-Fi 6.

Multi-Link Mechanism

 To efficiently utilize all available spectrum resources, the TGbe defines multi-link aggregation technologies, including the MAC architecture of enhanced multi-link aggregation, multi-link channel access, and multi-link transmission.

□ NOTE

Features marked with asterisks (*) can be implemented through software upgrade.

Wi-Fi 7 Application Scenarios

New functions introduced by Wi-Fi 7 will significantly improve the data transmission rate and deliver lower latency. These highlights will contribute to the development of emerging applications:

- Video stream
- Video/Voice conference
- Online gaming

- Real-time collaboration
- Cloud/Edge computing
- Industrial IoT
- Immersive AR/VR
- Interactive telemedicine

Basic Specifications

Fit AP Mode

| ltem | Description |
|---------------|--|
| WLAN features | Compliance with IEEE 802.11be and compatibility with IEEE 802.11a/b/g/n/ac/ax |
| | Maximum ratio combining (MRC) |
| | Cyclic Delay Diversity (CDD)/Cyclic Shift Diversity (CSD) |
| | Beamforming |
| | Multi-user multiple-input multiple-output (MU-MIMO) |
| | Orthogonal frequency division multiple access (OFDMA) |
| | Preamble puncturing |
| | Per-packet power control |
| | BSS Color |
| | TxBF |
| | Compliance with 4096-quadrature amplitude modulation (QAM) and compatibility with 1024-QAM, 256-QAM, 64-QAM, 16-QAM, 8-QAM, quadrature phase shift keying (QPSK), and binary phase shift keying (BPSK) |
| | Low-density parity-check (LDPC) |
| | Frame aggregation, including A-MPDU (Tx/Rx) and A-MSDU (Tx/Rx) |
| | 802.11 dynamic frequency selection (DFS) |
| | Short guard interval (GI) in 20 MHz, 40 MHz, 80 MHz, and 160 MHz modes |
| | Wi-Fi multimedia (WMM) for priority mapping and scheduling |
| | WLAN channel management and channel rate adjustment |
| | Automatic channel scanning and interference avoidance |
| | □ NOTE |
| | For detailed management channels, see the Country Codes & Channels Compliance. |
| | Service set identifier (SSID) hiding configuration for each AP, supporting Chinese SSIDs |
| | Signal sustain technology (SST) |
| | Unscheduled automatic power save delivery (U-APSD) |
| | Control And Provisioning of Wireless Access Points (CAPWAP) in Fit AP mode |
| | Automatic onboarding in Fit AP mode |
| | Extended Service Set (ESS) in Fit AP mode |
| | Multi-user call admission control (CAC) |

| Item | Description | | | |
|-------------------|---|--|--|--|
| | Advanced cellular coexistence (ACC), minimizing the impact of interference from cellular | | | |
| | networks | | | |
| | 802.11k and 802.11v smart roaming | | | |
| | 802.11r fast roaming (≤ 50 ms) | | | |
| Network features | Compliance with IEEE 802.3ab | | | |
| | Auto-negotiation of the rate and duplex mode and automatic switchover between the Media Dependent Interface (MDI) and Media Dependent Interface Crossover (MDI-X) | | | |
| | Compliance with IEEE 802.1Q | | | |
| | SSID-based VLAN assignment | | | |
| | Uplink VLAN trunks on Ethernet ports | | | |
| | Management channel of the AP's uplink port in tagged and untagged mode | | | |
| | DHCP client, obtaining IP addresses through DHCP | | | |
| | Tunnel data forwarding and direct data forwarding | | | |
| | STA isolation in the same VLAN | | | |
| | IP access control lists (ACLs) | | | |
| | Link Layer Discovery Protocol (LLDP) | | | |
| | Service holding upon CAPWAP link disconnection in Fit AP mode | | | |
| | Unified authentication on the AC in Fit AP mode | | | |
| | AC dual-link backup in Fit AP mode | | | |
| | Telemetry in Fit AP mode, quickly collecting AP status and application experience parameters | | | |
| QoS features | WMM power saving | | | |
| | Priority mapping for upstream packets and flow-based mapping for downstream packets | | | |
| | Queue mapping and scheduling | | | |
| | User-based bandwidth limiting | | | |
| | Adaptive bandwidth management (automatic bandwidth adjustment based on the user quantity and radio environment) to improve user experience | | | |
| | Airtime scheduling | | | |
| | Air interface HQoS scheduling | | | |
| Security features | Open system authentication | | | |
| | WPA2-PSK authentication and encryption (WPA2-Personal) | | | |
| | WPA2-802.1X authentication and encryption (WPA2-Enterprise) | | | |
| | WPA3-SAE authentication and encryption (WPA3-Personal) | | | |
| | WPA3-802.1X authentication and encryption (WPA3-Enterprise) | | | |
| | WPA-WPA2 hybrid authentication | | | |
| | WPA2-WPA3 hybrid authentication | | | |
| | WPA2-PPSK authentication and encryption in Fit AP mode | | | |
| | Wireless intrusion detection system (WIDS) and wireless intrusion prevention system | | | |

| Item | Description | | |
|-------------------------|--|--|--|
| | (WIPS), including rogue device detection and containment, attack detection and dynamic blacklist, and STA/AP blacklist and whitelist | | |
| | 802.1X authentication, MAC address authentication, and Portal authentication | | |
| | DHCP snooping | | |
| | 802.11w Protected Management Frames (PMF) | | |
| Maintenance features | Unified management and maintenance on the AC in Fit AP mode | | |
| | Automatic onboarding, automatic configuration loading, and plug-and-play (PnP) in Fit AP mode | | |
| | Automatic batch upgrade in Fit AP mode | | |
| | STelnet using SSHv2 | | |
| | SFTP using SSHv2 | | |
| | Remote wireless O&M through the Bluetooth serial interface | | |
| | System status alarm | | |

Cloud-based Management Mode

| Item | Description |
|---------------|--|
| WLAN features | Compliance with IEEE 802.11be and compatibility with IEEE 802.11a/b/g/n/ac/ax |
| | Maximum ratio combining (MRC) |
| | Cyclic Delay Diversity (CDD)/Cyclic Shift Diversity (CSD) |
| | Beamforming |
| | Multi-user multiple-input multiple-output (MU-MIMO) |
| | Orthogonal frequency division multiple access (OFDMA) |
| | Preamble puncturing |
| | Per-packet power control |
| | BSS Color |
| | TxBF |
| | Compliance with 4096-quadrature amplitude modulation (QAM) and compatibility with 1024-QAM, 256-QAM, 64-QAM, 16-QAM, 8-QAM, quadrature phase shift keying (QPSK), and binary phase shift keying (BPSK) |
| | Low-density parity-check (LDPC) |
| | Frame aggregation, including A-MPDU (Tx/Rx) and A-MSDU (Tx/Rx) |
| | 802.11 dynamic frequency selection (DFS) |
| | Short guard interval (GI) in 20 MHz, 40 MHz, 80 MHz, and 160 MHz modes |
| | Priority mapping and packet scheduling based on a Wi-Fi Multimedia (WMM) profile to implement priority-based data processing and forwarding |
| | WLAN channel management and channel rate adjustment |

| Item | Description | | | |
|-------------------|---|--|--|--|
| | □ NOTE | | | |
| | For detailed management channels, see the Country Codes & Channels Compliance. | | | |
| | Automatic channel scanning and interference avoidance | | | |
| | Service set identifier (SSID) hiding configuration for each AP, supporting Chinese SSIDs Sign sustain technology (SST) | | | |
| | Unscheduled automatic power save delivery (U-APSD) | | | |
| | Automatic AP onboarding | | | |
| | 802.11k and 802.11v smart roaming | | | |
| | 802.11r fast roaming (≤ 50 ms) | | | |
| | Advanced cellular coexistence (ACC), minimizing the impact of interference from cellular networks | | | |
| Network features | Compliance with IEEE 802.3ab | | | |
| | Auto-negotiation of the rate and duplex mode and automatic switchover between the Media Dependent Interface (MDI) and Media Dependent Interface Crossover (MDI-X) | | | |
| | Compliance with IEEE 802.1Q | | | |
| | SSID-based VLAN assignment | | | |
| | DHCP client, obtaining IP addresses through DHCP | | | |
| | STA isolation in the same VLAN | | | |
| | IP access control lists (ACLs) | | | |
| | Unified authentication on the cloud management platform | | | |
| | Network address translation (NAT) | | | |
| | Telemetry, quickly collecting AP status and application experience parameters | | | |
| QoS features | WMM power saving | | | |
| | Priority mapping for upstream packets and flow-based mapping for downstream packets | | | |
| | Queue mapping and scheduling | | | |
| | User-based bandwidth limiting | | | |
| | Adaptive bandwidth management (automatic bandwidth adjustment based on the user quantity and radio environment) to improve user experience | | | |
| | Airtime scheduling | | | |
| | Air interface HQoS scheduling | | | |
| Security features | Open system authentication | | | |
| | WPA2-PSK authentication and encryption (WPA2-Personal) | | | |
| | WPA2-802.1X authentication and encryption (WPA2-Enterprise) | | | |
| | WPA3-SAE authentication and encryption (WPA3-Personal) | | | |
| | WPA3-802.1X authentication and encryption (WPA3-Enterprise) | | | |
| | WPA-WPA2 hybrid authentication | | | |
| | WPA2-WPA3 hybrid authentication | | | |
| | 802.1X authentication, MAC address authentication, and Portal authentication | | | |

| Item | Description |
|-------------------------|---|
| | DHCP snooping |
| Maintenance features | Unified management and maintenance on the cloud management platform Automatic AP onboarding and configuration loading, and plug-and-play (PnP) Batch upgrade STelnet using SSHv2 SFTP using SSHv2 Remote wireless O&M through the Bluetooth console port Real-time configuration monitoring and fast fault locating using the NMS System status alarm Network Time Protocol (NTP) |

Technical Specifications

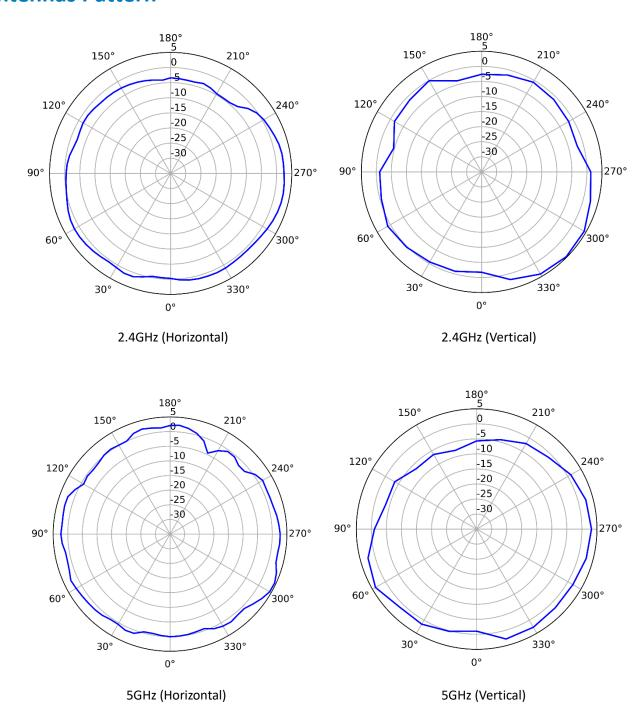
| Item | | Description | |
|--------------------------|--------------------------------|---|--|
| Technical specifications | Dimensions (Diameter × Height) | 220 mm x 45 mm | |
| | Weight | 0.74 kg | |
| | Port type | 1 x 100M/1GE/2.5GE/5GE electrical port 1 x 10M/100M/1GE electrical port 1 x USB port NOTE The 5GE electrical port supports PoE input. The GE electrical port supports PoE output. | |
| | Bluetooth | BLE 5.2 | |
| | LED indicator | Indicates the power-on, startup, running, alarm, and fault states of the system. | |
| Power specifications | Power input | ● 43.2V~57.6V ● PoE power supply: In compliance with 802.3bt/at ■ NOTE When 802.3af power is supplied, the AP will operate with restrictions, for example the USB port is unavailable, and the details refer to the Info-Finder. | |
| | Maximum power consumption | 22.3 W (excluding USB) NOTE The actual maximum power consumption depends on local laws and regulations. | |

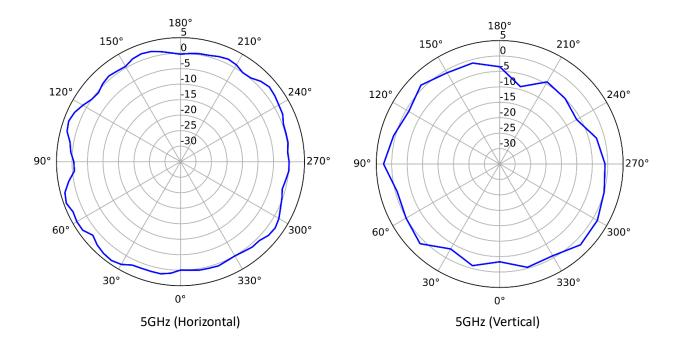
| Item | | Description | |
|----------------------|--|---|--|
| Environmental | Operating temperature | -10°C to +50°C | |
| specifications | Storage temperature | -40°C to +70°C | |
| | Operating humidity | 5% to 95% (non-condensing) | |
| | Altitude | −60 m to +5000 m | |
| | Atmospheric pressure | 53 kPa to 106 kPa | |
| Radio specifications | Antenna type | Built-in smart antennas | |
| | Antenna gain | 2.4 GHz: 4 dBi | |
| | | 5 GHz-1: 5 dBi | |
| | | 5 GHz-2: 5 dBi | |
| | | ☐ NOTE | |
| | | The gains above are the single-antenna peak gains. | |
| | Maximum number of SSIDs for each radio | 16 | |
| | Maximum number of users | 1800 (600 per radio) | |
| | | ☐ NOTE | |
| | | The actual number of users varies according to the application environment. | |
| | Maximum transmit power | 2.4 GHz: 23 dBm (combined power) | |
| | | 5 GHz: 23 dBm (combined power) | |
| | | 5 GHz: 26 dBm (combined power) | |
| | | □ NOTE | |
| | | The actual transmit power depends on local laws and regulations. | |
| | Frequency bands | 2.400 to 2.4835 GHz ISM | |
| | | 5.150 to 5.250 GHz U-NII-1 | |
| | | 5.250 to 5.350 GHz U-NII-2A | |
| | | 5.470 to 5.725 GHz U-NII-2C | |
| | | 5.725 to 5.850 GHz U-NII-3/ISM | |
| | | □ NOTE | |
| | | The available bands and channels are dependent on the configured regulatory domain (country). | |

Standards Compliance

| Item | Description | | | |
|-----------------------|---|---|--|--|
| Safety standards | UL 60950-1EN 60950-1IEC 60950-1 | UL 62368-1EN 62368-1IEC 62368-1 | • GB 4943.1 • CAN/CSA 22.2 No.60950-1 | |
| Radio standards | • ETSI EN 300 328 | • ETSI EN 301 893 | • AS/NZS 4268 | |
| EMC standards | EN 301 489-1 EN 301 489-17 EN 60601-1-2 EN 55024 EN 55032 EN 55035 | GB 9254 GB 17625.1 GB 17625.2 AS/NZS CISPR32 CISPR 24 CISPR 32 CISPR 35 | IEC/EN61000-4-2 IEC/EN 61000-4-3 IEC/EN 61000-4-4 IEC/EN 61000-4-5 IEC/EN61000-4-6 ICES-003 | |
| IEEE standards | IEEE 802.11a/b/g IEEE 802.11n IEEE 802.11ac IEEE 802.11ax IEEE 802.11be | • IEEE 802.11h • IEEE 802.11d • IEEE 802.11e • IEEE 802.11k | • IEEE 802.11v • IEEE 802.11w • IEEE 802.11r | |
| Security standards | 802.11i, Wi-Fi Protected Access (WPA), WPA2, WPA2-Enterprise, WPA2-PSK, WPA3 802.1X Advanced Encryption Standards (AES), Temporal Key Integrity Protocol (TKIP), WEP, Open EAP Type(s) | | | |
| EMF | • EN 62311 | • EN 50385 | | |
| RoHS | Directive 2002/95/EC & 2011/65/EU (EU)2015/863 | | | |
| Reach | • Regulation 1907/2006/EC | | | |
| WEEE | • Directive 2002/96/EC & 2012/19/EU | | | |

Antennas Pattern





More Information

For more information about Huawei WLAN products, visit http://e.huawei.com or contact Huawei's local sales office. Alternatively, you can contact us through one of the following methods:

- Global service hotline: http://e.huawei.com/en/service-hotline
- Enterprise technical support website: http://support.huawei.com/enterprise/
- Service email address for enterprise users: support_e@huawei.com

Copyright © Huawei Technologies Co., Ltd. 2024. All rights reserved.

No part of this document may be reproduced or transmitted in any form or by any means without prior written consent of Huawei Technologies Co., Ltd.

Trademarks and Permissions

Marks and Tel

HUAWEI and other Huawei trademarks are trademarks of Huawei Technologies Co., Ltd.

All other trademarks and trade names mentioned in this document are the property of their respective holders.

Notice

The purchased products, services and features are stipulated by the contract made between Huawei and the customer. All or part of the products, services and features described in this document may not be within the purchase scope or the usage scope. Unless otherwise specified in the contract, all statements, information, and recommendations in this document are provided "AS IS" without warranties, guarantees or representations of any kind, either express or implied. The information in this document is subject to change without notice. Every effort has been made in the preparation of this document to ensure accuracy of the contents, but all statements, information, and recommendations in this document do not constitute a warranty of any kind, express or implied.

Huawei Technologies Co., Ltd.

Address: Huawei Industrial Base

Bantian, Longgang Shenzhen 518129

People's Republic of China

Website: https://www.huawei.com

Email: support@huawei.com