



S2900 L3-LITE SERIES



Carrier-Level High Reliability Layer-3 Routing Functions



Varied Service
Characteristics Versatile
IPv6 Solution Complete
Security Mechanism



Supports Maximum 48
Gigabit Ports and 6 10GE
SEP+ Uplink Ports



Architecture and Industry-leading Port Density

Product Overview

S2900 L3-lite Series is a next-generation aggregation 10GE switch introduced by BDCOM. It is targeted at the IP MAN(metropolitan area network), government and enterprise networks, Internet café and diskless working environment. It is developed on the basis of high performance hardware and BDROS software platform with BDCOM own independent intellectual property rights. It supports functions such as powerful ACL, flexible QinQ, 1:1 or N:1 VLAN switching, Ethernet OAM, carrier-level QoS and industry-level 10GE Etherring, ensuring this switch series meets application requirements in all kinds of complicated sites. It also supports layer-3 routing protocol.

BDCOM S2900 L3-lite Series has 8 models: S2900-8T4X, S2900-2T10X, S2900-8TG4X, S2900-24T4X, S2900-24S8C4X, S2900-48T4X,S2900-48T6X and S2900-48S6X.

Product Characteristics

Innovative Virtual Cluster Switching Technique

Innovative BVSS (BDCOM Virtual Switch System): S2900 L3-lite Series virtualizes multiple physical devices into one. The performance, reliability and management of the virtual system are superior to the physical ones. Improved Performance: BVSS makes full use of each link in the physical devices, which avoids STP blocking the link and protects the original link to the maximum extent. High Reliability: Based on the advanced distribution mechanism and efficient cross-physical link aggregation link function, the logic control plane, service control plane and service data plane are separated. Thus, S2900 L3-liteSeries can support continuous layer-3 routing forwarding, avoiding service interruption as a result of a single point of failure. Easy Management: BVSS realizes single IP management, greatly improving the networking efficiency and lowering the operating cost.

BDCOM S2900 L3-Lite Series

Product Characteristics

Industrial Ethernet Ring with Zero Delay and Zero Packet Loss

Supports industry-level EAPS and their protection shift time is less than 50ms. Their high reliability is represented by the null packet loss, which has been proved by many years of application in the Grid, rail transportation and defense systems.

Telecom-Level Ethernet Switch

Supports the telecom-level Ethernet-ring protection protocol with a protection shift time of less than 50ms, STP/RSTP/MSTP, backup of active and standby uplinks and LACP link aggregation to cater to the requirements of high reliability of carriers.

Support Ethernet standard 802.3u, 802.3x, 802.3ad, 802.1d, 802.1p, 802.1q, 802.1w, 802.1ad.

Support system status LED, port dynamic LED.

Provides the perfect Ethernet OAM mechanism to monitor the network running status in real time for rapid trouble locating and detection.

Supports powerful ACL functions to access and control L2-L7 data based on physical port, VLAN, MAC, IP and protocol port ID, and providing carriers flexible and various policy control methods.

Supports In-Service Software Upgrade (ISSU) to ensure the unremitting data forwarding during system upgrade.

Supports various L2 multicast functions, including IGMP-Snooping, fast-leave and trans-vlan multicast copy.

Flexible and Convenient Management and Maintenance

Supports management modes such as the console port, Telnet, SSH, etc.

Supports the WEB management mode, which is easy and efficient so that it makes installation and debugging convenient.

Supports TFTP-patterned file upload/download management.

Supports ISSU (In-Service Software Upgrade).

Supports SNMP and BDCOM NMS smart network management platform to realize automatic equipment discovery, network topology management, equipment configuration management, performance data statistics and analysis and trouble management.

Carrier-Level QoS Policies

Supports priority retagging and complicated flow classification based on VLAN, MAC, source address, destination address, IP or priority to better streamline carrier's services.

Supports provides flexible bandwidth control policies and supports port-/flow-based flow limit, and ensuring the line speed forwarding of each port to make sure the high quality of video, audio and data services.

Supports 8 priority queues by each port.

Supports multiple queue schedule algorithms such as SP, WRR, and SP+WRR.

Versatile IPv6 Solutions

Supports the IPv6 protocol suite, IPv6 neighbor discovery, ICMPv6, path MTU discovery, etc.

Supports Ping, Traceroute, Telnet, SSH, ACL and so like on the basis of IPv6, meeting IPv6 networks' equipment management requirements and service control requirements.

Perfect Security Mechanisms

Equipment-level security: The advanced hardware infrastructure design realizes the level based packe schedule and packet protection prevents DoS-/TCP-related: SYN flood, UDP flood,broadcast stormor large traffic attacks,and supports level-based command line protection, endowing different levels of users with different management permissions.

Supports perfect security authentication mechanisms: IEEE8021xRadius andBDTacacst. Supports storm/multicast/unicast limit to ensure the normal running of equipment in harsh network conditions.

Supports a perfect ring detection mechanism to ensure the long-term stable running of network. Supports port isolation within the same VLANDHCP-Snooping and IP plus MAC plus Port binding for ensuring user data security.

Model Lists

S2900-8T4X



- 8-Port Gigabit RJ45
- · 4-Port 10G/GE SFP+

S2900-24S8C4X



- 16-Port Gigabit SFP
- 8-Port Gigabit SFP/RJ45 combo
- · 4-Port 10G/GE SFP+

S2900-2T10X



- · 2-Port Gigabit RJ45
- 10-Port 10G/GE SFP+

S2900-48T4X



- 48-Port Gigabit RJ45
- · 4-Port 10G/GE SFP+

S2900-8TG4X



- 8-Port 10GE/2.5G/GE RJ45
- · 4-Port 10G/GE SFP+

S2900-48T6X



- 48-Port Gigabit RJ45
- · 6-Port 10G/GE SFP+

S2900-24T4X



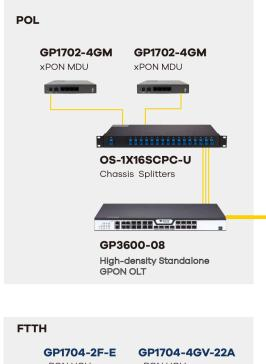
- 24-Port Gigabit RJ45
- · 4-Port 10G/GE SFP+

S2900-48S6X



- · 48-Port Gigabit RJ45
- · 6-Port 10G/GE SFP+

Application Diagram



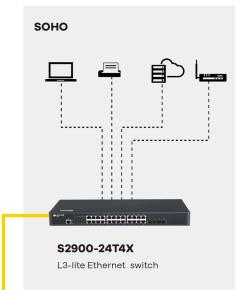



GPON OLT



10GE FiberGE Fiber

----- GE Copper





BDCOM S2900 L3-Lite Series

Product Specifications

Item		S2900-8T4X	S2900-2T10X	S2900-8TG4X	S2900-24T4X
Gigabit Interf	RJ45	8	2	/	24
Gigabit interro	SFP	1	/	1	/
10GE/GE Interface		4 SFP+	10 SFP+	8 RJ45 + 4 SFP+	4 SFP+
Console(RJ45)		1	1	1	1
Backplane(Gbps)		128	240	240	128
Forwarding rate (Mpps with 64 bytes)		72	153	180	96
Chassis	Dimensions (WxDxH)(mm)	280x180x44	280x180x44	440X280X44	440x180x44
	Weight (KG)(empty)	1.3	1.3	3.5	2.6
Package	Dimensions (WxDxH)(mm)	350x268x94	350x268x94	576x448x94	500x320x80
	Weight(KG)	2.3	2.0	4.5	3.9
Power consumption	no-load	< 22W	< 14W	< 22W	< 22W
	full-load	35W	35W	35W	35W
Power supply	AC: 100V-240V DC: 36-72V	45W	45W	45W	45W
Total output BTU (1000BTU/H=293W)		153.58	153.58	153.58	153.58
Fan number		1	1	2	/
Noise@25°C(dBA)	0	0	0	0
MTBF(H)		>200,000	>200,000	>200,000	>200,000
Forwarding mo	de	Store-forward	Store-forward	Store-forward	Store-forward
Flash (MB)		16	16	16	16
DRAM (MB)		256	512	512	256
MAC		16K	32K	32K	16K
Buffer size(MB)		1.5	2	2	1.5
Interface vlan		64	1023	1023	64
Routing table		512	12K	12K	512
Jumbo frame		9K	9K	9K	9K

Product Specifications

ltem		S2900-24S8C4X	S2900-48T4X	S2900-48T6X	S2900-48S6)
Gigabit Interfo	RJ45	8(Combo)	48	48	/
Jigabit interio	SFP	24	/	/	48
10GE/GE Interface		4 SFP+	4 SFP+	6 SFP+	6 SFP+
Console(RJ45)		1	1	1	1
Backplane(Gbps)		128	216	216	216
Forwarding rate (Mpps with 64 bytes)		96	132	162	162
Chassis	Dimensions (WxDxH)(mm)	440x280x44	440x280x44	440x280x44	440x280x44
	Weight (KG)(empty)	4	4.3	4.3	4.3
Package	Dimensions (WxDxH)(mm)	576x448x94	576x448x94	576x448x94	576x448x94
	Weight(KG)	5.2	5.5	5.5	5.5
Power consumption	no-load	< 18W	< 25W	< 25W	< 40W
	full-load	< 38W	< 48W	< 48W	< 85W
Power supply	AC: 100V-240V DC: 36-72V	45W	50W	50W	150W
Total output BTU (1000BTU/H=293W)		153.58	163.82	163.82	511.49
an number		2	2	2	2
Noise@25°C (d	dBA)	45	45	45	45
MTBF(H)		>200,000	>200,000	>200,000	>200,000
orwarding mo	de	Store-forward	Store-forward	Store-forward	Store-forward
lash (MB)		16	16	16	16
DRAM (MB)		256	512	512	512
MAC		16K	32K	32K	32K
Buffer size(MB)		1.5	2	2	2
Interface vlan		64	64	64	64
Routing table		512	512	512	512
Jumbo frame		9K	9K	9K	9K

Features

VLAN

 4K Active VLAN, QinQ 8 Selective QinQ, GVRP, Private VLAN, Voice VLAN

Spanning Tree

- 802.1D (STP), 802.1W (RSTP) and 802.1S (MSTP)
- BPDU guard, root guard and loopback guard

Multicast

- IGMP v1/v2/v3, IGMP Snooping, IGMP Fast Leave, MVR, IGMP filter
- PIM-SM/SSM(2T10X/8TG4X)

IΡ

- Static route, RIPv1/v2, OSPFv2
- BGP(2T10X/8TG4X)
- IPv4/v6 dual stack

IPV6

- ICMPv6, DHCPv6, ACLv6 and Ipv6 Telnet
- IPv6 neighbor discovery,Path MTU discovery
- MLD V1,MLD snooping IPv6 Static Routing,RIPng, OSPFv3
- Manual tunnel,ISATAP tunnel,6 to 4 tunnel(2T10X/8TG4X)

Certification

· CE, FCC, ROHS

QoS

 CAR, HQoS, MAC/IP/TCP/UDP/ VLAN/COS/DSCP/TOS based QoS, 802.1P/DSCP priority relabeling, SP, WRR, and "SP+WRR", Tail-Drop, WRED, flow monitoring and traffic shaping

Security

- Port isolation, Port security, and "IP+MAC+port" binding, MAC sticky
- DHCP Snooping and option 82, DAI & IP source guard, PPPoE+,
- IEEE 802.1x, Radius and TACACS+
- L2/L3/L4 ACL flow identification and filtrationAnti-attack from DDoS, TCP's SYN Flood, UDP Flood, etc. Broadcast/multicast/unknown unicast storm-control
- MD5, SHA-256, RSA-1024, AES256, etc.

DHCP

- DHCP server/relay/client
- DHCP snooping/option82

Reliability

- Static/LACP link aggregation, Interface backup
- EAPS and ERPS
- ISSU uninterrupted system upgrade
- BVSS,ups to 16-units per stack
- VRRF
- ·UDLD

Management

- Console, Telnet, SSH v1/2, HTTP, HTTPS,SNMP v1/v2/v3, RMON
- TFTP, FTP, SFTP
- · NTP
- · ZTP
- · SPAN, RSPAN
- Dying gasp *

Environment

- Operating temperature/ humidity: 0 ° C -50 ° C ,10%-90% non-condensing
- Storage temperature/humidity: -20℃ -70℃ , 5%-95% noncondensing

Accessories

 Power cord,rackmount kits, console cable

Ordering Information

Item	Description			
S2900 L3-lite Series switch				
S2900-8T4X	8-Port Gigabit RJ45 + 4-Port 10GE SFP+ L3-lite Stackable Managed Switch (single AC-220V power supply; fanless, 1U, standard 19-inch rack-mounted installation)			
S2900-2T10X	2-Port Gigabit RJ45 + 10-Port 10GE SFP+ L3 Stackable Managed Switch (single AC-220V power supply; fanless, 1U, standard 19-inch rack-mounted installation)			
S2900-8TG4X	8-Port 10GE/2.5G/GE RJ45 + 4-Port 10GE SFP+ L3 Stackable Managed Switch (single AC-220V power supply; with cooling fan , 1U, standard 19-inch rack-mounted installation)			
S2900-24T4X	24-Port Gigabit RJ45 + 4-Port 10G SFP+ L3-lite Stackable Managed Switch (single AC-220V power supply, fanless, 1U, 19-inch rack-mounted installation)			
S2900-24S8C4X	16-Port Gigabit SFP + 8-Port RJ45/SFP Combo + 4-Port 10G SFP+ L3-lite Stackable Managed Switch (single AC-220V power supply, with cooling fan, 1U, standard 19-inch rack-mounted installation)			

Ordering Information

Item	Description	
S2900 L3-lite Series switch		
S2900-48T4X	48-Port Gigabit RJ45 + 4-Port 10G SFP+ L3-lite Stackable Managed Switch (single AC-220 power supply, with cooling fan, 1U, 19-inch rack mounted installation)	
S2900-48T6X	48-Port Gigabit RJ45 + 6-Port 10G SFP+ L3-lite Stackable Managed Switch (single AC-220 power supply, with cooling fan, 1U, 19-inch rack mounted installation)	
S2900-48S6X	48-Port Gigabit SFP + 6-Port 10G SFP+ L3-lite Stackable Managed Switch (single AC-220V power supply, with cooling fan, 1U, standard 19-inch rack-mounted installation)	
Optical modules		
10GE optical modules		
SFP+TX	10GE SFP+-to-RJ45 module	
SFP+SX	10GE SFP+ multi-mode (300m, 850nm, LC)	
SFP+LX-10	10GE SFP+ single-mode (10Km, 1310nm, LC, DDM)	
SFP+LX-20	10GE SFP+ single-mode (20Km, 1310nm, LC, DDM)	
SFP+LX-40	10GE SFP+ single-mode (40Km, 1310nm, LC, DDM)	
SFP+LX-80	10GE SFP+ single-mode (80Km, 1550nm, LC, DDM)	
SFP+LX-SM-1270-10 SFP+LX-SM-1330-10	10GE SFP+ single-mode, single-fiber (10Km, TX1270/RX1330, LC, DDM) 10GE SFP+ single-mode, single-fiber (10Km,TX1330/RX1270, LC, DDM)	
SFP+LX-SM-1270-20 SFP+LX-SM-1330-20	10GE SFP+ single-mode, single-fiber (20Km, TX1270/RX1330, LC, DDM) 10GE SFP+ single-mode, single-fiber (20Km,TX1330/RX1270, LC, DDM)	
SFP+LX-SM-1270-40 SFP+LX-SM-1330-40	10GE SFP+ single-mode, single-fiber (40Km, TX1270/RX1330, LC, DDM) 10GE SFP+ single-mode, single-fiber (40Km,TX1330/RX1270, LC, DDM)	
GE Optical Modules		
GSFP-TX-B	10GE SFP+-to-RJ45 module	
GSFP-SX-D	GE SFP multi-mode (500m, 850nm, LC, DDM)	
GSFP-LX-10-D	GE SFP single-mode (10Km, 1310nm, LC, DDM)	
GSFP-LX-20-D	GE SFP single-mode (40Km, 1310nm, LC, DDM)	
GSFP-LX-40-D	GE SFP single-mode (40Km, 1310nm, LC, DDM)	
GSFP-ZX-80-D	GE SFP single-mode (80Km, 1550nm, LC, DDM)	
GSFP-ZX-120-D	GE SFP single-mode (120Km, 1550nm, LC, DDM)	
GSFP-LX-SM1310-10-BIDI GSFP-LX-SM1550-10-BIDI	GE SFP single-mode, single fiber (10Km, TX1310/RX1550, LC, DDM) GE SFP single-mode, single fiber (10Km, TX1550/RX1310, LC, DDM)	
GSFP-LX-SM1310-20-BIDI GSFP-LX-SM1550-20-BIDI	GE SFP single-mode, single fiber (20Km, TX1310/RX1550, LC, DDM) GE SFP single-mode, single fiber (20Km, TX1550/RX1310, LC, DDM)	
GSFP-LX-SM1310-40-BIDI GSFP-LX-SM1550-40-BIDI	GE SFP single-mode, single fiber (40Km, TX1310/RX1550, LC, DDM) GE SFP single-mode, single fiber (40Km, TX1550/RX1310, LC, DDM)	
GSFP-LX-SM1490-80-BIDI GSFP-LX-SM1550-80-BIDI	GE SFP single-mode, single fiber (80Km, TX1490/RX1550, LC, DDM) GE SFP single-mode, single fiber (80Km, TX1550/RX1490, LC, DDM)	
GSFP-LX-SM1490-120 GSFP-LX-SM1550-120	GE SFP single-mode, single fiber (120Km, TX1490/RX1550, LC, DDM) GE SFP single-mode, single fiber (120Km, TX1550/RX1490, LC, DDM)	

$Copyright @ Shanghai \ Baud \ Data \ Communication \ Co., LTD. \ 2025. \ All \ Rights \ Reserved.$

This document is BDCOM Public Information. BDCOM reserves the right to alter, update and otherwise change the information contained in the document from time to time.



^{*} No logical restriction for operation with third party SFPs